About the Webinar: Logistical Notes

- All participants are automatically muted during the webinar; you will only hear and see the presenters.
- If you have technical issues during the webinar, please type your issue in the Q&A box on the bottom right corner of your screen.
- Please direct all other questions to the point of contact listed in Section VII of the applicable funding opportunity announcement.
- To access closed captioning during the webinar, click on the Multimedia
 Viewer link on the bottom right corner of your screen.
- This webinar will be archived at: <u>www.hmrfgrantresources.info</u>















Performance Measures, nFORM, and Continuous Quality Improvement June 9, 2020

Today's speakers



Seth Chamberlain HMRF Branch Chief



Mathew Stange Mathematica



Grace Roemer Mathematica



Sarah Avellar Mathematica



Today's webinar

- What are performance measures, and what are grantees' responsibilities for them?
- What is nFORM, and how will grantees use it?
- What is CQI, and why is it important?
- How will grantees report their performance to the Office of Family Assistance (OFA)?



Performance measures



What are performance measures?

- Indicators or measurements of progress and achievements
 - Program operations
 - Applicant characteristics
 - Client participation
 - Client outcomes





How are the performance measures used?



Track programming outputs and outcomes



Inform continuous quality improvement (CQI)



Cross-site analysis



Performance measure requirements

- Grantees are required to collect, store, and report data on standardized performance measures in four areas:
 - Applicant characteristics
 - Service delivery (enrollment and participation)
 - Client outcomes
 - Program operations
- Grant applicants must describe:
 - How they will systematically collect the data
 - How prepared they are to collect performance measure data
 - Including staff qualifications and training, and specific staff who will be responsible for data collection, such as a data manager
 - How they will maintain client privacy
 - Whether and how key stakeholders were consulted in the data collection plans



Four types of performance measures



Applicant Characteristics

Demographics
Reasons for enrolling



Client Outcomes

Entrance outcomes

Exit outcomes



Service Delivery

Enrollment

Workshop participation

Individual services

Referrals

Incentives



Program Operations

Outreach

Staffing

Implementation challenges



Clients take three surveys

Applicant Characteristics Survey

- At intake
- Completes enrollment process

Entrance Survey

At beginning of first workshop session

Exit Survey

- At the end of the last workshop session, OR
- 28 days after completing the Entrance Survey for shorter programs



Surveys are tailored to the HMRF populations

Healthy Marriage

- Adult individuals
- Adult couples
- Youth

Responsible Fatherhood

- Community fathers
- Community couples
- Reentering fathers



Topics in the Applicant Characteristics Survey

Demographic characteristics

- Gender
- Age
- Race
- Ethnicity

Financial well-being

- Household assistance
- Living situation
- Education level
- Employment status
- Earnings

Family status

- Marital status
- Number of children
- Foster care status

About the program

- How client heard about the program
- Reasons for enrolling



Topics in the HM Entrance and Exit Surveys

Adult Individuals and Couples

- Parenting
- Job and career advancement
- Personal development
- Healthy marriage and relationships
- Program perceptions

Youth

- Attitudes about marriage and relationships
- Attitudes about sex
- Relationship skills
- Program perceptions



Topics in the RF Entrance and Exit Surveys

Community Fathers and Community Couples

- Parenting and co-parenting
- Economic stability
- Relationships/marriage
- Personal development
- Program perceptions

Reentering Fathers

- Parenting and co-parenting
- Economic stability
- Relationships/marriage
- Personal development
- Program perceptions



Grantees provide enrollment and services data

- Enrollment numbers
- Workshop participation
 - Primary workshops
 - Optional workshops
- Case management
 - Service contacts
 - Referrals
 - Incentives





Program operations

- Each quarter of the fiscal year, grantees will be asked for information on program operations
 - Outreach and recruitment activities
 - Staff characteristics and training
 - Staff supervision and observation
 - Implementation challenges





Topics on the Program Operations Survey

Mass Marketing, Outreach, and Recruitment

- Types of advertising
- Recruitment methods
- Referral agencies and organizations
- On-site recruitment sources
- Recruitment staffing
- Staff turnover

Staff Characteristics

- Education level
- Years in role
- Demographics

Quality Assurance and Monitoring

- Curricula training
- Other training
- Workshop observation
- One-on-one supervision
- Staff meetings

Implementation Challenges

Challenge areas



How were the HMRF performance measures selected?

- OFA selected measures that:
 - Were successfully used in prior studies with similar populations, whenever possible
 - Are appropriate for populations typically served by RF and HM programs
 - Are free and publicly available
 - Clients can respond to themselves (no interviewer needed)
 - Have good statistical properties, such as reliability and validity



Improving performance measures for the 2020 cohort of HMRF grantees

- Synthesized feedback and analysis of current measures
 - Public comment period
 - Listening sessions with staff from current grantees, experts in the field, and ACF stakeholders
 - Analysis of item missing rates, ceiling or floor issues, response variation, usability of open-text field data, outlier or illogical responses
- Systematically reviewed feedback and analysis to inform changes
- Pre-tested revised and new items with clients of current HMRF grantees
- Refined items based on pre-test findings



Performance measure enhancements

- Clarified and aligned question or item wording with grant programs and clients' experiences
- Modified response categories to address cases in which survey items did not fully capture clients' experiences
- Replaced some measures with alternatives suggested by stakeholders
- Dropped unnecessary items
- Added new questions or items



Next step: OMB review

- ACF will submit the draft instruments to the Office of Management and Budget (OMB) for review and approval before collecting data
- As part of that process, ACF will publish a Federal Register Notice inviting public comment on the instruments and measures
- The instruments might change based on the feedback received during the OMB process



Data collection and nFORM



nFORM supports data collection and reporting for HMRF grantees



- nFORM = Information, Family Outcomes, Reporting, and Management
- A web-based management information system designed for OFA's HMRF grantees
 - Can collect and store all data required for reporting to OFA
 - Produces report calculations with one click
 - Includes data tools, reports, and data export



nFORM overview



Web-based, no download or programming required

Free to OFA grantees



Section 508 compliant

Available anywhere with Internet connection

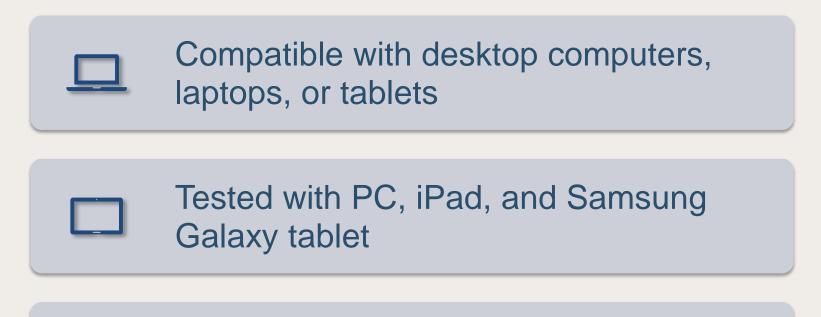
Use jetpacks in places without Internet



 Real-time data collection and access to reports and data tools



nFORM works on multiple platforms





Optimized for Google Chrome



nFORM security

- Compliance with Federal Information Security Management Act
- Data-sharing agreements with grantees
- User access limited by number of accounts and account types
- Multifactor authentication: password + text or phone call
- Strong passwords (at least 8 characters, letters, numbers, special characters)
- Change password every 60 days
- User name is email address, one account per email address
- Limited number of log-in attempts
- Must log in again after 15 minutes of inactivity





nFORM enhancements for next cohort

- Feedback from stakeholders and best practices in data collection informed the changes
- Changes to improve user experience, access to data and reports, and data quality while adhering to security requirements
- Highlights include:
 - Programming more bulk update functions to make data entry and survey administration easier and faster
 - Adding data quality measures to the query tool
 - New and improved operational reports and data export



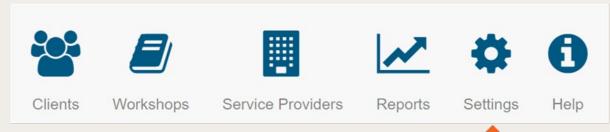
Key features of nFORM



- All data collection and reporting features are found in nFORM's menu of tabs
- Let's look at a few highlights...



Grantee administrative features

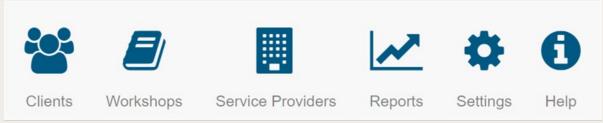




- Add and manage user accounts
- Enter grantee locations
- Set up service assignments



Service provider directory

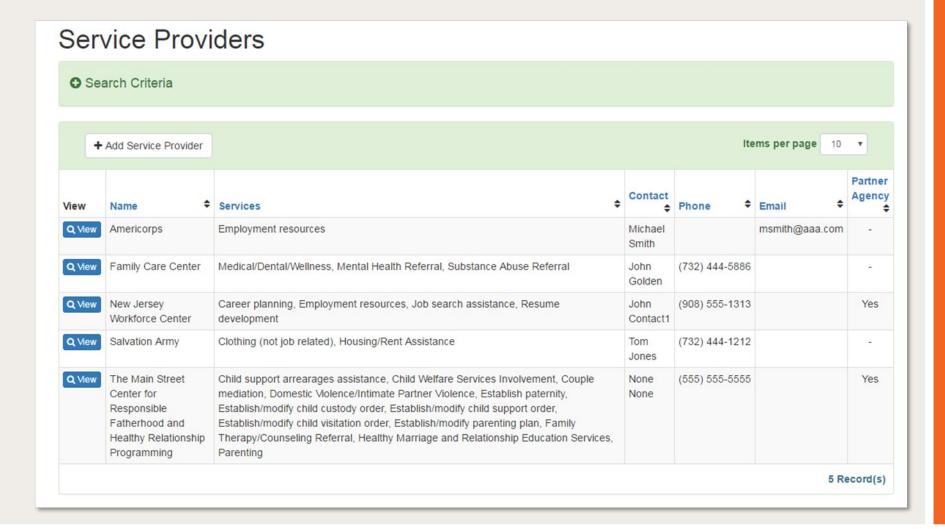




Create, manage, and search a grantee-specific directory of other agencies that can provide services to clients (e.g., referrals)

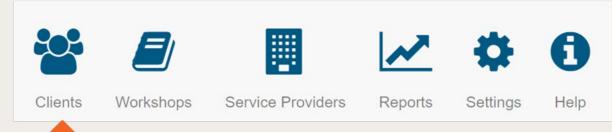


Users can easily search a directory of providers





Add and track clients

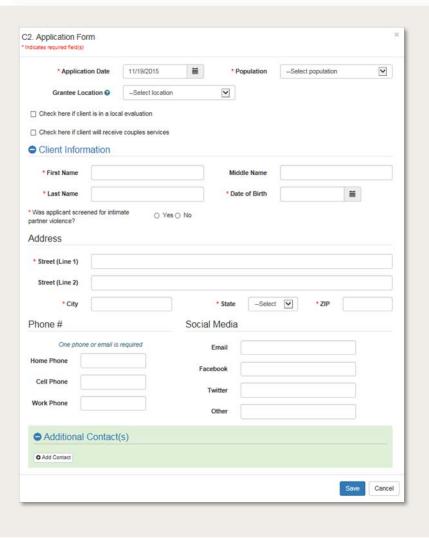




- Complete application form
- Administer client surveys
- Track individual services
- Assign case managers
- Track client statuses



Complete the application form to create a client profile in nFORM

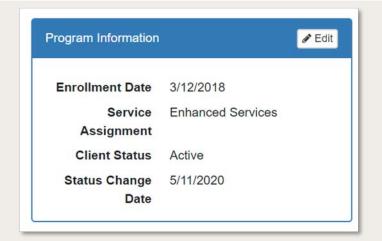


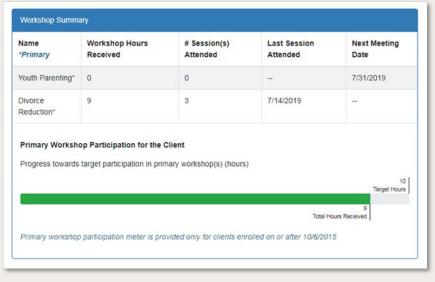
- Clients are "enrolled" once they have completed the Applicant Characteristics Survey
- Easily access information on the application form—including contact information and additional contacts—from the client profile



Document individual services and monitor client flow from the client profile

- Record individual services, referrals, and incentives
- Manage client status to track program flow
- See individual client
 workshop participation and
 progress towards target
 hours







Grantee staff launch client surveys from nFORM

Applicant Characteristic Survey

Entrance Survey

Exit Survey

- Surveys only become available in the correct order
- Self-administered (no interviewers)
 - Programmed into nFORM, which directs client to the appropriate survey and questions based on previous responses
 - Can be completed on desktop computer, laptop, or tablet
- Will offer optional audio computer-assisted self-interview (ACASI) technology
 - Client may listen to questions instead of reading them, alleviating literacy concerns
- Available in English and Spanish



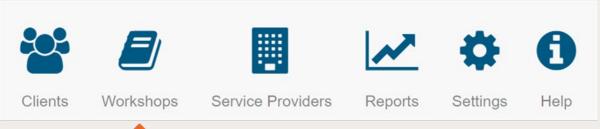
Special survey scenarios

- Youth in high schools
 - Determine whether school and parental consent is required
 - Plan for administering surveys in groups
 - Ensure you can access the school's Internet, and there is enough bandwidth to administer surveys in groups
- Fathers in correctional facilities
 - Determine if you need to give the survey on paper or by telephone
- Locations without Internet
 - Consider using jetpacks

Training and targeted technical assistance (TA) after grant awards will cover strategies for collecting data in special scenarios



Manage workshops





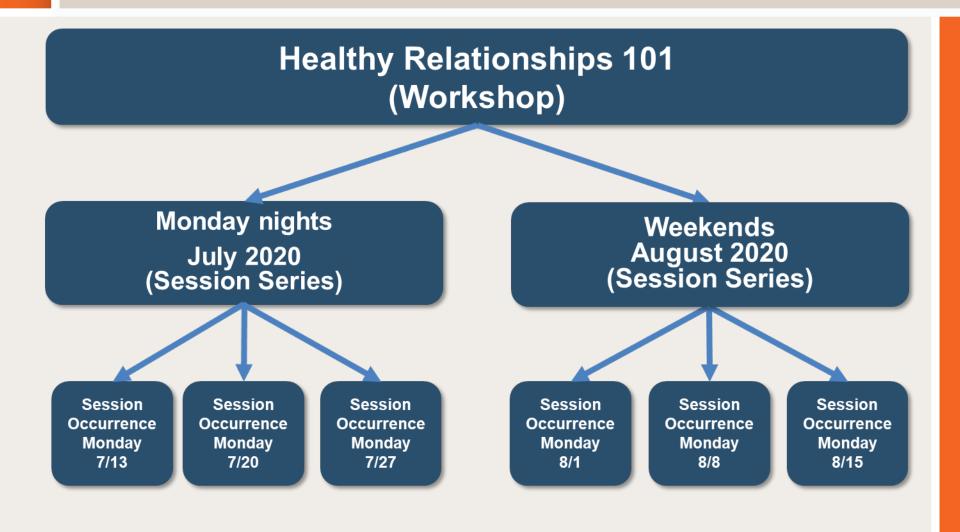
Add and manage:

- Workshops
- Session series
- Session occurrences

Record workshop participation



Track participation in group-based services





Two types of workshops

Primary workshops

 A curriculum-based workshop that all participants are expected to attend and, ultimately, complete

Optional workshops

 Group-based services that the program offers but that are not considered a "core" part of programming

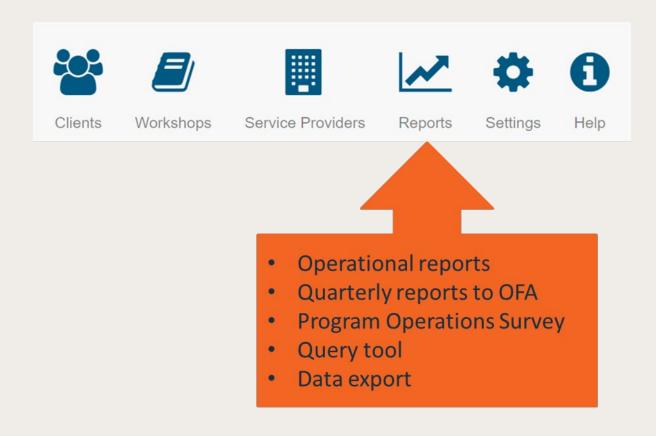


Track participation in primary workshops and progress toward target hours

- Targets are the total hours of primary workshops that clients in each population are expected to attend
- In nFORM, see how clients are progressing towards the target hours and what average participation is



Data tools and reports





Access aggregate- and record-level data



Query Tool

A data visualization tool

Drill down by options
like date and client
population



Operational Reports

Reports showing summary and client-level data

Open in Excel to sort and filter the information



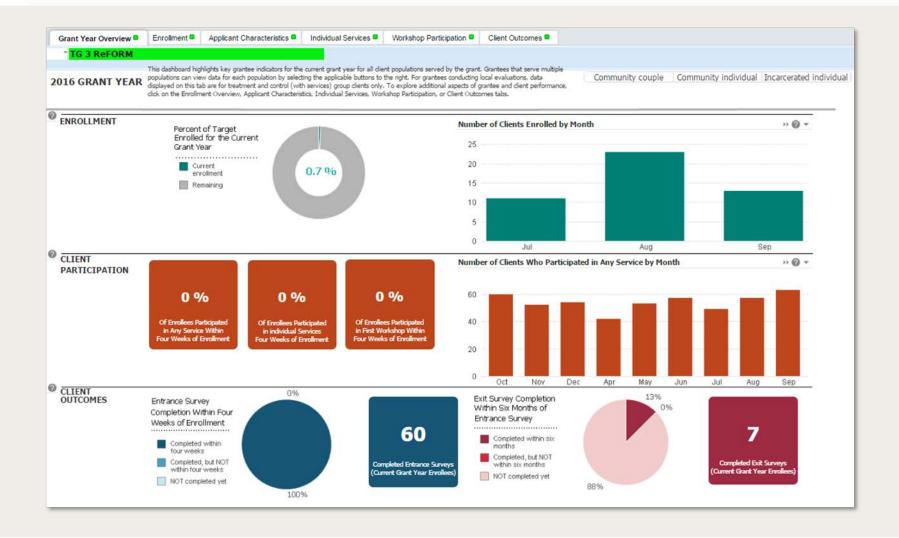
Data Export

Export of all data except personally identifiable information

Open in Excel or statistical program to do custom analyses



The query tool visualizes aggregate data to show the big picture





Reports give real-time access to data and help with activities like monitoring workshop participation

Demo Grantee

Participation in Primary Workshop(s) - Detail Report

Clients Enrolled 9/30/2018 - 7/30/2019

Location	Client Population	Client ID	Couple ID (if applicable)	Client First Name	Client Last Name	Current Client Status	Enrollment Date	Entrance Survey Completion Date	Most Recent Primary Workshop Session Attended Date	Exit Survey Completion Date	Participation in Primary Workshop(s) Hours	Target for Participation in Primary Workshop(s) Hours	% of Participation in Primary Workshop(s)
Main Street	Adult individual	10012868		Charlie	Brown	Completed/graduated	2/2/2019	2/3/2019	6/1/2019	6/1/2019	8	10	80%
Main Street	Adult individual	10012871		Boris	Badenov	Completed/graduated	2/2/2019	2/3/2019	6/1/2019	6/1/2019	10	10	100%
Main Street	Adult individual	10012874		Tweety	Bird	Completed/graduated	2/2/2019	2/3/2019	6/1/2019	6/1/2019	10	10	100%
Main Street	Adult individual	10012877		Bugs	Bunny	Completed/graduated	2/2/2019	2/3/2019	6/1/2019	6/1/2019	10	10	100%
Main Street	Adult individual	10012880		Alvin	Chipmunk	Completed/graduated	2/2/2019	2/3/2019	6/1/2019	6/1/2019	10	10	100%
Main Street	Adult individual	10012883		Sheldon	Cooper	Completed/graduated	2/2/2019	2/3/2019	6/1/2019	6/1/2019	10	10	100%
Main Street	Adult individual	10012886		Alice	Cramden	Completed/graduated	2/2/2019	2/3/2019	6/1/2019	6/1/2019	10	10	100%
Main Street	Adult individual	10012889		Jiminy	Cricket	Completed/graduated	2/2/2019	2/3/2019	6/1/2019	6/1/2019	10	10	100%
Central High	Youth	10012892		Jessica	Day	Completed/graduated	3/1/2019	3/1/2019	5/15/2019	5/15/2019	16	16	100%
Central High	Youth	10012895		Fred	Flintstone	Completed/graduated	3/4/2040	2/4/2040	E/4E/2040	E/4E/2040	40	- 40	4000/
Central High	Youth	10012898		Speedy	Gonzalez	Completed/graduated							
Central High	Youth	10012901		Max	Green	Completed/graduated							
Central High	Youth	10012904		Carl	Winslow	Completed/graduated				laser of a		AND THE	-i

Completed/graduated

Completed/graduated

Open in Excel to sort and filter the table or make graphs with the data



Youth

Youth

Central High

10012907

10012910

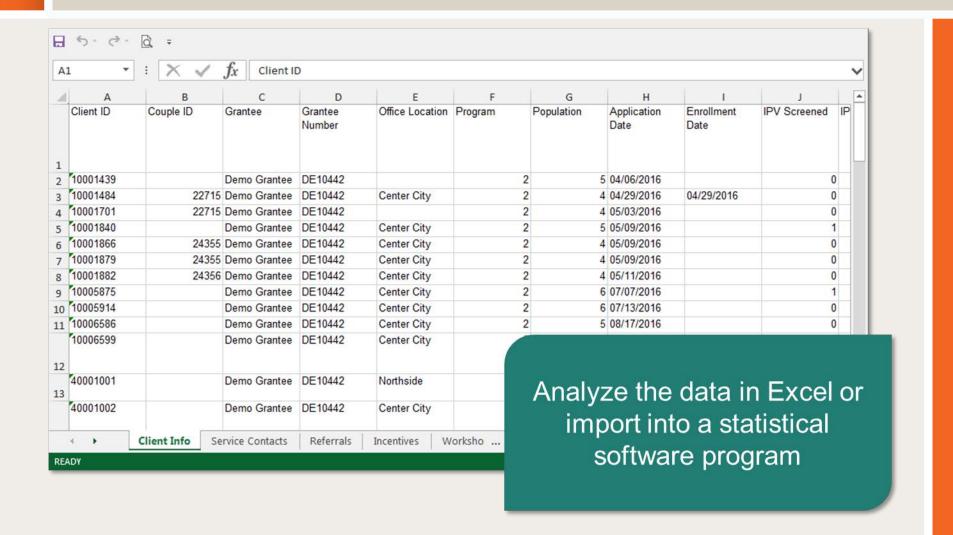
George

Harry

Jetson

Potter

Do custom analyses with the data export





Review guidance and seek technical assistance





- Detailed guidance (e.g., user manual)
- Quick reference guides
- Training videos
- Web help desk



Types of training and technical assistance

Individualized TA

- Web help desk
- Respond to questions by email or phone

Written and Digital Resources

- User manual
- Training videos
- Tip sheets

Group-based TA

- Virtual office hours
- Webinars
- Conference and meeting presentations



Continuous Quality Improvement (CQI)



What is CQI?

- CQI involves identifying and analyzing strengths and problems, testing potential solutions, and revising solutions
- An implementation team oversees and manages CQI
 - All staff have a role in CQI





CQI is more than just program monitoring

- CQI is a systematic, ongoing, and iterative process
 - Program monitoring documents what is happening
 - CQI is a way to use that information for improvement
- It is data-driven
 - There is no CQI without high quality data
 - nFORM is a key data source for CQI



What are the CQI requirements?

- Applicants must describe organizational commitment to datadriven approaches to identify areas to improve performance, test improvements, and cultivate an environment for learning and improvement
- Grantees must develop, implement, and regularly update a CQI plan
- Initial plans must be developed within three months of grant award, and ACF will review and approve plans





Grantee's CQI plans



- A program's mission, theory of change, and logic model guide CQI
- As appropriate, link CQI to certain evaluation activities
- Grantees are also expected to show evidence of ongoing execution of the plan, and updates and refinements to the plan



Data and support for CQI



nFORM data
Grantee-collected data



ACF-created CQI templates Tip sheets Technical assistance



ACF-created CQI templates

- ACF has developed a template that walks through the steps of a CQI plan
 - Grantees can fill in the template to develop their plans
 - Grantees are not required to enter information directly into the template, but all CQI plans should include the information described in the template
- There are also templates for working with an implementation team
- The templates include instructions, tips, and links to other resources



Reporting performance



How will HMRF grantees report performance?



- All performance measures data will be stored in nFORM
- All numeric information generated at the touch of a button in nFORM
- Grantees will report performance quarterly
 - PPR = semiannual performance progress report (months 6 and 12)
 - QPR = quarterly progress report (months 3 and 9)



Reporting schedule

Quarter	Report Type	Reporting Period
1	QPR	September 30 to December 31 (Quarter 1)
2	PPR	September 30 to March 31 (Quarter 1 + Quarter 2)
3	QPR	September 30 to June 30 (Quarter 1 + Quarter 2 + Quarter 3)
4	PPR	September 30 to September 29 (Quarter 1 + Quarter 2 + Quarter 3 + Quarter 4)



QPRs and PPRs report numeric and qualitative information

Numeric portion

- Enrollment
- Program participation
- Client characteristics and outcomes
- Program operations

Progress narrative

 Programs give context to the numeric portion with qualitative information in the form of a narrative



Academic year appendix

- Appendix will generate only for programs serving youth in schools
- Appendix shows numeric information in QPR and PPR calculated on the academic calendar instead of the fiscal year
- Tables in the appendix will show data only for youth clients
- Aligns numeric data with structure of programs in schools



Resources for applicants



HMRF applicant website

- Designed for OFA's RF and HM grant applicants
- Links to the FOAs
- > Tips and other things to consider
- Links to other resources
- Recordings of all applicant webinars



GLOSSARY

Welcome to the Healthy Marriage and Responsible Fatherhood Resource Site for 2020 Grant Applicants

About the Healthy Marriage and Responsible Fatherhood Programs

The Healthy Marriage (HM) and Responsible Fatherhood (RF) programs are discretionary grant programs administered by the Office of Family Assistance (OFA) within the Administration for Children and Families (ACF). OFA also works with the Office of Planning, Research, and Evaluation, within ACF, as one way to learn how to best serve families through the grants.

OFA has published the funding opportunity announcements (FOAs) for the 2020 round of HMRF grants. Under these FOAs, OFA will make grant awards to organizations, states, and other entities to provide activities that promote:

- · Healthy marriage and relationship education
- Responsible fatherhood

The funding opportunity announcements (FOAs) for 2020 HMRF grants. View funding opportunity announcements [2]

Help page for the HMRF performance measure system-Information, Family Outcomes, Reporting, and Management (nFORM)—which all grantees will be required to use. View help page 2

Webinars designed for grant applicants covering each FOA, nFORM, and grantee evaluation. View Applicant Webinars

https://www.hmrfgrantresources.info/



nFORM and performance measures

- Resources for using nFORM
 - Training videos
 - User manual
 - Tip sheets
 - Data dictionary (for understanding all data elements in the 2015 cohort performance measures)
- Copies of performance measure surveys
 - Versions for the 2015 cohort
 - Versions for the 2020 cohort available on the applicant website



Log in



How can we help you with nFORM?

This page includes tools and resources to support you in using nFORM. If you need additional help after reviewing these resources, you may request technical assistance for nFORM and performance measures by submitting a help desk ticket.

Please contact your grantee organization's site administrator(s) for help with log in issues including locked accounts and resetting passwords. Site administrators may contact Mathematica at 844-619-6841 if they are also unable to log into nFORM.



For in-depth information on using nFORM, collecting data, and planning evaluations:

- · Step-by-step instructions for nFORM: User Manual
- · ACF's requirements and recommendations for collecting data: Performance Measures and Data Collection Logistics document
- . Understanding how ACF selected measures: Selecting Performance Measures for Healthy Marriage and Responsible Fatherhood Client Surveys
- . ACF's guidance for planning and conducting evaluations: HMRF Evaluation Guide

. Sample reports for reference: QPR for HM, QPR for RF, PPR for HM, and PPR for RF

. Seeking IRB approval: Guidance for Institutional Review Board (IRB) Approval

For quick tips on what nFORM can do for you:

- . Examine Recruitment and Enrollment using nFORM
- . Top 10 Ways Project Directors can Harness the Power of nFORM
- · Setting Up Workshops Properly in nFORM
- . Understanding the QPR and PPR
- . Guide to Using the QPR and PPR for Monitoring and Program Improvement
- · Outde to osing the QFR and FFR for monitoring and Flogra
- Understanding Primary Workshop Participation
- · nFORM Email Tips Archive

https://www.famlecrosssite.com/nForm/Contact



Contact information

Contacts for Fatherhood FIRE FOA:

- OFA: Tanya Howell at <u>Tanya.Howell@acf.hhs.gov</u>
- Grants Management (OGM): Bridget Shea Westfall at Bridget.Sheawestfall@acf.hhs.gov

Contacts for Family, Relationship, and Marriage Education Works - Adults (FRAMEWorks):

- OFA: Jacqueline Proctor <u>Jacqueline.Proctor@acf.hhs.gov</u>
- Grants Management (OGM): Bridget Shea Westfall at <u>Bridget.Sheawestfall@acf.hhs.gov</u>

Contacts for Relationships, Education, Advancement, and Development for Youth for Life (READY4Life):

- OFA: Meghan Heffron -meghan.heffron@acf.hhs.gov
- Grants Management (OGM): Bridget Shea Westfall at Bridget.Sheawestfall@acf.hhs.gov













Thank you!